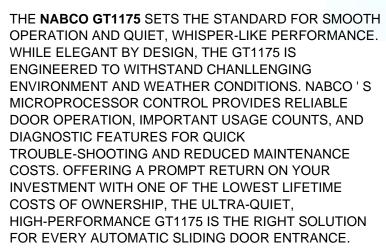


# NABCO GT1175

### 4 PANELS DOUBLE GLAZED SLIDING DOOR SERIES

## PRODUCT FEATURES AND BENEFITS:

- HEAVY-DUTY ANODIZED ROLLER TRACK FOR LONG-LASTING DURABILITY
- INTEGRAL FLUSH-GLAZED FRAMING **ENHANCES THE ENTRANCE APPEARANCE**
- LARGE URETHANE DOOR ROLLERS FOR **SMOOTH**AND LONG-LASTING OPERATION
- BELT DRIVE AND BRUSHLESS MOTOR SYSTEM ENSURE **SILENT AND RELIABLE OPERATION**
- APPROVED CLASS 1 VERTICAL LAMINAR FLOW FOR CLEAN ROOMS AND CRITICAL APPLICATIONS
- SUPERIOR DOUBLE-MOHAIR THERMAL BRUSH PROVIDES MAXIUM ISOLATION FROM OUTSIDE ELEMENTS
- EQUIPPED WITH SENOR SYSTEMS THAT COMPLY WITH ANSI A156.10 AND PROMOTES REDUCED LIABILITY AND INCREASED SAFETY




#### FINISH:

STANDARD CLEAR AND DARK BRONZE ANODIZED. OPTIONAL PAINTED, CLAD, SPECIAL ANODIZED.

#### **GLAZING:**

AVAILABLE IN ALL GLAZING OPTIONS, 1" O/A(25mm), 1/4"O/A(6mm)



**BI-PART-SLIDER** 





# NABCO GT1175

### **4 PANELS DOUBLE GLAZED SLIDING DOOR SERIES**

## **SIZE LIMITATIONS:**

**BI-PART SLIDER** 

 FRAME WIDTH:
 10' (3048mm) - 18'(5486mm)

 DOOR OPENING:
 48" (1219mm) - 96"(2438mm)

BI-PART FSL 54"(1371mm) - 102"(2590mm)
BI-PART FBO 104"(2642mm) - 200"(5080mm)

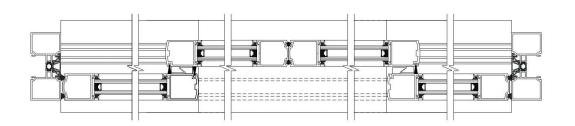
SINGLE SLIDER

 FRAME WIDTH:
 7' (1930mm) - 9'(2743mm)

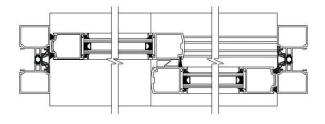
 DOOR OPENING:
 36" (914mm) - 48"(1219mm)

BREAKOUT OPNEING: SINGLE FSL 39"(990mm) - 51"(1295mm)

SINGLE FBO 76"(1930mm) - 100"(2794mm)



#### **BI-PART-SLIDER**



SINGLE-SLIDER

