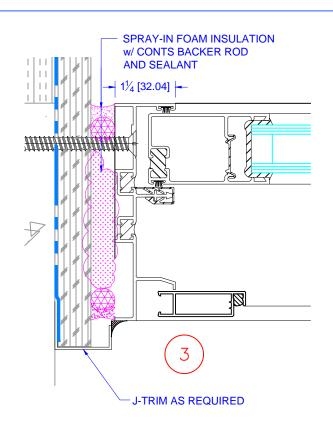
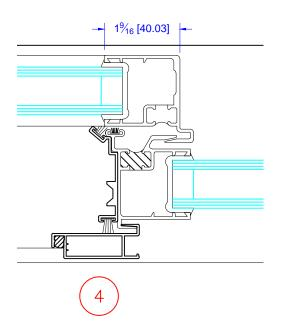


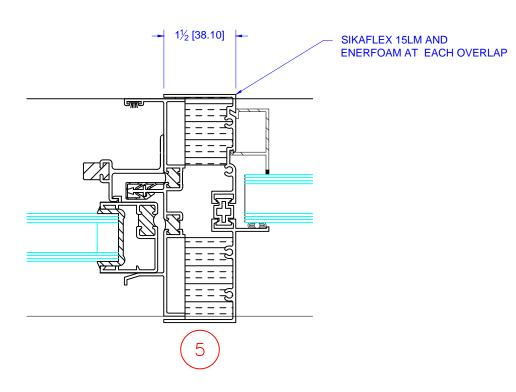


PROJECT 1200 SERIES PATIO DOOR TYPICAL PLAN and **SECTION DETAILS**

BY	JOB#	DATE	SCALE	PAGE
EB	0000	00/00 2012	NTS	01





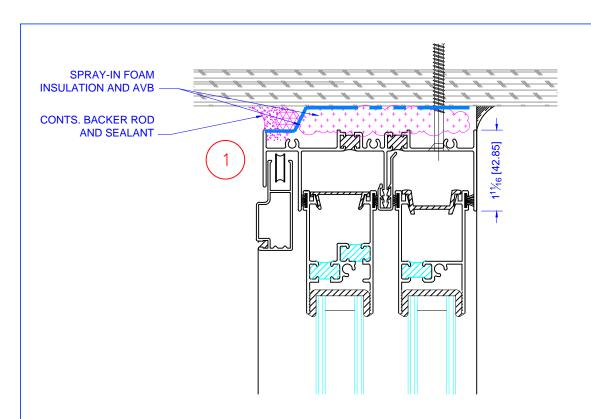


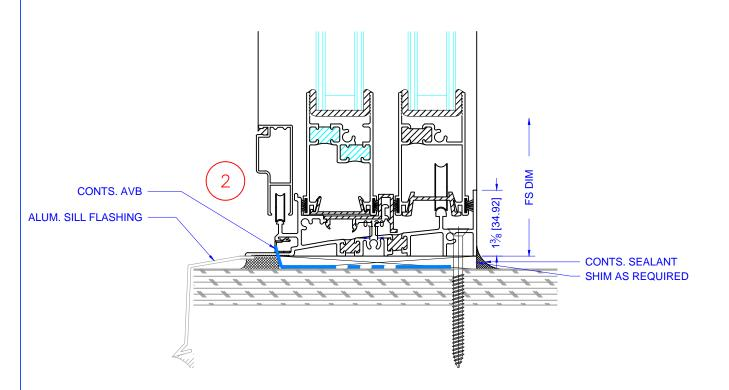


CUSTOMER

PROJECT 1200 SERIES PATIO DOOR TYPICAL PLAN DETAILS

BY	JOB#	DATE	SCALE	PAGE
EB	0000	00/00 2012	6"=1'-0"	PD-1





NORSTAR CUSTOMER WINDOWS & DOORS LTD.

PROJECT 1200 SERIES PATIO DOOR TYPICAL SECTION DETAILS

BY JOB# DATE SCALE PAGE

EB 0000 00/00 6"=1'-0" SD1